

Creative Guidelines

2023

Table of Content

	General Guidelines
-10	Static Display
4-6	• Banners
7	• Interstitials
8-9	• Super
10	• Image
1-12	Rich Media
3-14	Rich Media Features
5	Scrolling Text Banner
6	HTML5 Zip Files
7	Videos
8	Digital Out Of Home & Social
9	Audience Based Direct Mail (ABDM

General Guidelines

Required Assets

For best results, please provide fully editable assets.

FILES

- **Design Files** Layered PSD (Photoshop)
- Fonts RTF / TTF / OTF
- Images TIFF / JPG (original files in highest resolution possible)
- Logos EPS / Al
- Corporate style guide, if available

Timelines

To ensure best quality, please adhere to the below timeline of deliverables.

Static Image Banners / Landing Pages / Scrolling Banner / DOOH / ABDM / Social:

4-5 Business Days

2 days for Design + 2-3 days for campaign set up for Ad Ops

HTML5 Banners (Script Tag): 3-13 Business Days

1 day for certified tag testing

10 days for new tag certification

2-3 days for setup

HTML5 Zip Files (Ads Manager Upload): 2-3 days for campaign set up for Ad Ops

In-house Rich Media:* 9-13 Business Days

3 days for Design + 3-5 days for build + 3-5 days for campaign set up

Custom Rich Media: 18 Business Days Minimum

Please inquire for Design & build + 3-5 days for campaign set up for Ad Ops

CTV/OTT: 2 Business Days Minimum

Please inquire about limited video editing capabilities

NOTE: Approval process is not included in above timeline

Smart Phone | Display

Image Banners

Ad Sizes	Retina*	Standard	Retina*	Standard
Dimension	640x100	320x50	600x500	300x250
File Size	100kb	50kb**	300kb	150kb**

GIF Animation

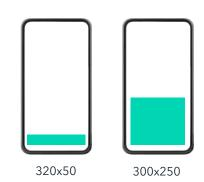
- Minimize number of frames to meet the file size limitations
- Simple animation
- Animation can loop but should not exceed 15 seconds

File Format

• GIF / JPG / PNG

PSD Templates:

Download Templates



Dynamic Distance

Distance overlay is a dynamically populated text that indicates how far the user is from the nearest business location.

E.g.: "2.22 mi away", "Nearest location is 2.22 mi away"

(Business name, City, State, and Street address can be dynamically populated as well.)

Font

- Character: Arial, Helvetica, Helvetica Neue, Georgia, Baskerville, Futura
- Weight: regular, bold, italic, bold italic
- Color: provide hex color code
- Size: 9 points minimum

- Business name (if available), address, city, state, zip (without +4), and phone number
- File format: XLS / CSV

^{*}Retina display banners are not recommended for display campaigns to ensure proper ad serving.

Tablet | Display

Image Banners

Ad Sizes	Retina*	Standard	Retina*	Standard
Dimension	600x500	300x250	1456x180	728x90
File Size	100kb	50kb**	300kb	150kb**

GIF Animation


- Minimize number of frames to meet the file size limitations
- Recommend simple animation
- Animation can loop but should not exceed 15 seconds

File Format

GIF / JPG / PNG

PSD Templates:

Download Templates





300x250 728x90

*Retina display banners are not recommended for display campaigns to ensure proper ad serving.

Dynamic Distance

Distance overlay is a dynamically populated text that indicates how far the user is from the nearest business location.

E.g.: "2.22 mi away", "Nearest location is 2.22 mi away"

(Business name, City, State, and Street address can be dynamically populated as well.)

Font

- Character: Arial, Helvetica, Helvetica Neue, Georgia, Baskerville, Futura
- Weight: regular, bold, italic, bold italic
- Color: provide hex color code
- Size: 9 points minimum

- Business name (if available), address, city, state, zip (without +4), and phone number
- File format: XLS / CSV

Desktop | Display

Image Banners

Ad Sizes	Rectangle	Leaderboard	Skyscr	aper
Dimension	300x250	728x90	160x600	300x600
File Size**	50kb	150kb	150kb	250kb

GIF Animation

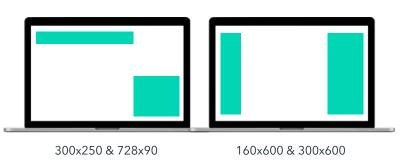
- Minimize number of frames to meet the file size limitations
- Recommend simple animation
- Animation can loop but should not exceed 15 seconds

File Format

• GIF / JPG / PNG

PSD Templates:

Download Templates



Dynamic Distance*

Distance overlay is a dynamically populated text that indicates how far the user is from the nearest business location.

E.g.: "2.22 mi away", "Nearest location is 2.22 mi away"

(Business name, City, State, and Street address can be dynamically populated as well.)

Font

- Character: Arial, Helvetica, Helvetica Neue, Georgia, Baskerville, Futura
- Weight: regular, bold, italic, bold italic
- Color: provide hex color code
- Size: 9 points minimum

- Business name (if available), address, city, state, zip (without +4), and phone number
- File format: XLS / CSV

^{*}The capability requires user location service to be turned on in browser.

^{**} IAB standard file sizes

Interstitials

Standard

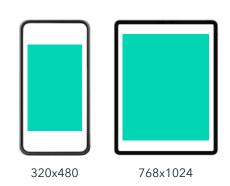
A 1.C:	Smartphone		Tablet	
Ad Sizes	Retina*	Standard	Retina*	Standard
Dimension	640x960	320x480	1536x2048	768x1024
File Size**	300kb	150kb	600kb	300kb

GIF Animation

- Minimize number of frames to meet the file size limitations
- Recommend simple animation
- Animation can loop but should not exceed 15 seconds

File Format

• GIF / JPG / PNG



Dynamic Distance*

Distance overlay is a dynamically populated text that indicates how far the user is from the nearest business location.

E.g.: "2.22 mi away", "Nearest location is 2.22 mi away"

(Business name, City, State, and Street address can be dynamically populated as well.)

Font

- Character: Arial, Helvetica, Helvetica Neue, Georgia, Baskerville, Futura
- Weight: regular, bold, italic, bold italic
- Color: provide hex color code
- Size: 9 points minimum

- Business name (if available), address, city, state, zip (without +4), and phone number
- File format: XLS / CSV

^{*}Retina display banners are not recommended for display campaigns to ensure proper ad serving.

^{**} IAB standard file sizes

Landing Page | Super

Asset Requirement

Directions & Additional CTA

- Contact list: XLS / CSV
- (Business name (if available), address, city, state, zip (without +4), and phone number)
- Hex color code for buttons
- CTA text and URL to 3rd party website

NOTE: Buttons text is available in white only

Promo Image*

Image Sizes	Retina	Standard
Dimension	750x704	375x352
File Size	2000kb	100kb

PSD Templates: **Download Templates**



Duis autem vel eum inute dolor in hendrent in

vulputate velif esse molestie consequat, vel illum dolore eu feugial nulla facilisis at vero eros et accumsan et iusto odio dignissim qui blandit praesent

luptatum zzril delenit augue duis dolore te feugait nulla facilisi. Nam liber tempor cum soluta nobis

eleifend option congue nihil imperdiet doming id quod mazim placerat facer possim assum.

Branding/Header

(Image must be static)

Image Sizes	Retina	Standard
Dimension	750x468	375x234
File Size	200kb	100kb



URL to YouTube video

Text

• Final copy: DOC (There is no character count limit)

NOTE: Available in black text, white background and in Arial font

Landing Page | Examples

Version 1

 Header image, call or custom CTA, and YouTube link

Version 2


• Header image, map with direction CTA, and YouTube link

Version 3

 Header image, map with direction, call, custom CTA button and promo image

Version 4

 Header image, map with direction, call CTA button, promo image, YouTube link, and copy



Landing Page | Image

Asset Requirement

Ad Sizes	Retina*	Standard
Dimension	640x960	320x480
File Size**	300kb	150kb

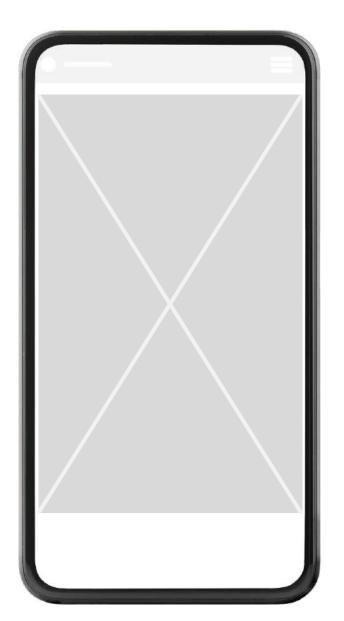
GIF Animation

- Minimize number of frames to meet the file size limitations
- Recommend simple animation
- Animation can loop but should not exceed 15 seconds

File Format

• GIF / JPG / PNG

PSD Templates: Download Templates



Dynamic Distance

Distance overlay is a dynamically populated text that indicates how far the user is from the nearest business location.

E.g.: "2.22 mi away", "Nearest location is 2.22 mi away"

(Business name, City, State, and Street address can be dynamically populated as well.)

Applicable interactive content:

- YouTube embedded video
- Call the nearest business location
- Get directions to the nearest business location
- Link to third party URL

^{*}Retina display banners are not recommended for display campaigns to ensure proper ad serving.

Rich Media

Banners

A 1.C:	Smartphone			Tak	olet	
Ad Sizes	Retina*	Standard	Retina*	Standard	Retina*	Standard
Dimension	640×100	320x250	600x500	300x250	1456x180	728x90
File Size**	100kb	50kb**	300kb	150kb**	300kb	150kb**

Animation

• Recommend simple animation

File Format

- GIF / JPG / PNG
- Layered PSD





320x50

300x250

Dynamic Capabilities

- Location: distance, business name, city, state, address
 - E.g.: "2.22 mi away", "ABC Store",
- Weather: weather conditions and temperature
- Time: day of week, time of day, or date range
- Language: language setting by device or by placement
- Platform: device specific creatives
- Audience: creatives specific by placements
- A/B Testing: creative testing with auto optimization

Font

- Character: Arial, Avenir Next, Helvetica, Helvetica Neue, Georgia, and more. For full list or custom fonts please reach out to the creative team.
- Weight: regular, bold, italic, bold italic
- Color: provide hex color code
- Size: 9 points minimum

Location List: Download Sample Location List

PSD Templates: Download Templates

^{*}Retina display banners are not recommended for display campaigns to ensure proper ad serving.

Rich Media

Expanded Page

(Page expands from rich media banner)

Smartphone	Tablet	
Portrait	Portrait	Landscape
384x615	768x1024	1024x768

NOTE:

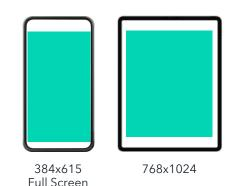
PSD file only: Our Rich Media units are built responsive and adapts to all screen sizes. **Use 2x dimension for retina screen**

File Format

- GIF / JPG / PNG
- Layered PSD

Font

- Character: Arial, Helvetica, Helvetica Neue, Georgia, Baskerville, Futura
- Weight: regular, bold, italic, bold italic



Rich Media Features

- Presentation: Galleries, 360 View, Panoramic View, Card Flip, and Card Stack
- Direct Response: Website Open, Call, Download, Social, Add to Calendar, and Input Forms
- Games: Drag and Drop, Image Match, Wipeaway, Jigsaw, and Drawing/Paint
- Social Media: Share on Facebook, Share on Twitter, and Twitter Feed
- Location: Locator Map, Dynamic Distance, and Location Population (Business name, City, State, Address, Image, and Copy)
- Dynamic Content: Weather, Time, Location, Platform, Language, Audience, and A/B Testing
- Video: In-line, Shoppable, In-banner, Vertical, and 360

PSD Templates: Download Templates

Creative and dynamic capabilities listed on pages 13 and 14.

^{*}Retina sized assets will be auto optimized depending on user devices

^{**} IAB standard file sizes

Rich Media | Feature

Presentation	Required Assets
360° View	8-10 images to create full effect
Video Teaser	16:9, 4:3 video (in-line video specs on pg 12)
Swipeable Gallery	3-6 images
Grid Gallery	4-6 images
Light Table Gallery	3-6 images
Card Flip	2, 4, 6 images or video
Stack	3-6 images or video
Panoramic View	1 panoramic image

Direct Response	Required Assets
Call	Phone number
Download App	App Store ID and/or Google Play ID
External Link	URL
Forms	Desired contact info (name, e-mail, and/or phone number)
Social Media Website	URL to social media website
Add to Calendar	Event name, location, start and end date/time

Games	Required Assets
Drag & Drop	Image of product shots
Match	8 image or product image
Stopwatch	n/a
Wipe Away	Foreground and reveal image
Jigsaw puzzle	1 image
Drawing/Painting	Colors in hex code

Social Media	Required Assets	
Facebook Share	Copy to post on user's Facebook page	
Twitter Share	Copy to post on user's Twitter page	
Twitter Feed	Handle or hashtag to pull feeds	

Location	Required Assets
Locator	Location list ¹
Dynamic Distance	Location list ¹

Rich Media | Feature

Dynamic Content	Required Assets	
Weather	Desired Weather condition: cold, mild, hot, rain, snow, sunny, cloudy, windy	
Time	Day of week, time of day, date range, and countdown to a specific time	
Location	Distance, state, city, address, business name	
Platform	Images, copy for iOS or Android	
Language	Creative by device language setting or placement	
Audience	Audience segments	
Creative Testing	A/B testing and auto creative optimizing	

Video	Required Assets	
In-line Video	16:9, 4:3 ratio size video	
Shoppable Video	16:9, 4:3 ratio size video	
In-Banner (300x250) Video	16:9, 4:3 ratio size video	
Vertical Video	Vertical video, 16:9, 4:3 ratio size video	
360° Video³	360° video	

Rich Media Video Specs

- Format MP4 / MOV / 3GP
- **Length -** :05 :30 seconds
- Aspect Ratio 16:9 or 4:3 for Standard, Shoppable, and In-Banner videos, 9:16 for vertical and 360° videos
- File Size < 50mb max per video
- **Dimension** 1080p max

Dimension

Smartphone

Banner:

320x50, 300x250

Expanded:

Portrait	
384×615	

Tablet

Banner:

300x250, 728x90

Expanded:

Portrait	Landscape
768×1024	1024x768

Page Weight

Banner: 50kb
Expanded: 100kb
Expanded: 300kb
(excludes video)
Expanded: 300kb

¹ XLS or CSV file in the following order: Name, address city, zip, state, country, phone, email, opening hours, lat, long

²Acquire with your account manager for additional dynamic content and custom gaming options

³ 360° video must be provided in vertical format

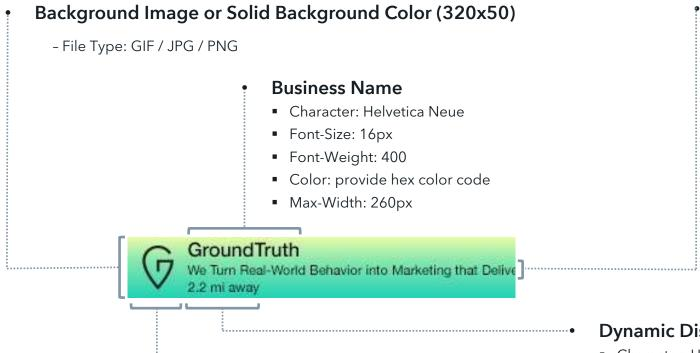
Scrolling Text Banner

320x50 scrolling text banner with dynamic distance overlay

Logo

Size: 40x40 image or Logo

Asset Requirement



Scrolling Copy

Character: Helvetica Neue

Character Count: 160

■ Font-Size: 11px

■ Font-Weight: 400

Color: provide hex color code

Animation Speed: 35s

Dynamic Distance

Character: Helvetica Neue

Font-Size: 10px

■ Font-Weight: 200

Color: provide hex color code

PSD Templates: Download Templates

HTML5 Creative Guidelines

GroundTruth can host HTML5 zip files for Desktop, Mobile-App, and Mobile Web ads. (Cannot be combined with GroundTruth's dynamic distance overlay)

Zip File Requirements

The maximum size for an HTML5 .zip file that can be upload is 500kb. Regardless, you should keep your .zip file as light as possible. The only files in your .zip file should be the assets you need for your final HTML5 creative

Supported file types

- HTML/Text: HTML, CSS, JS
- Images: JPG, JPEG, GIF, PNG, SVG

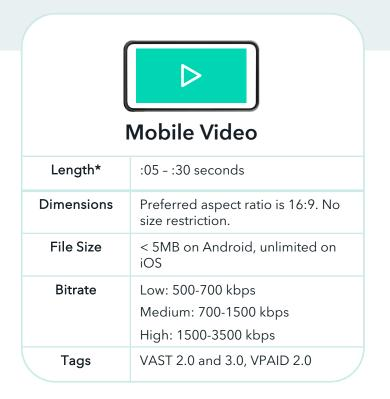
What to include in HTML5 .zip files

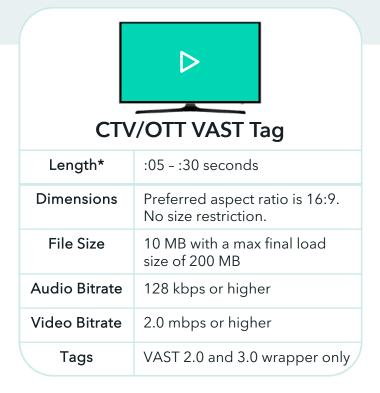
HTML File	Required: ZIP containing HTML
	The HTML document must contain a clickTag in the <head></head>
	Must include Meta tag declaring ad size (must be fixed, include valid ad size)
	e.g. <meta content="width=320,height=50" name="ad.size"/>
Other Files	Include other files (for example, image, CSS, and JavaScript files) that are loaded by the HTML file.

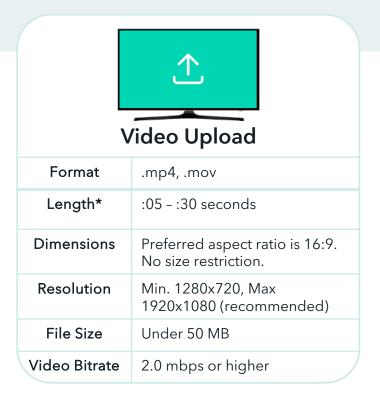
What not to include in HTML5 .zip files

Multiple ads per .zip files	Only include one ad per .zip file.	
Other .zip files	Do not include any .zip files within your HTML5 .zip file.	
Video files	Do not include any file types related to video	
Font files	Do not include any file types related to fonts	
Unreferenced files	Only include files if they are referenced by the HTML file. For example, do not include any source or authoring files that aren't loaded by the final creative.	
Local or session storage	Ads Manager does not accept HTML5 assets that use local storage or session storage.	
Backup image	Do not include backup images in your HTML5 .zip file unless they're referenced by the HTML file. For example, if you're using the same image as both background image and backup image.	
	You must upload backup images separately, in the Backup images section.	

Video Specs by Media







Video Editing

The creative team has the capability to add overlays on videos. Please reach out for details and questions.

QR Code Creation

The creative team has the capability to customize QR codes. Custom QR code includes client logo, brand color, and surrounding boarders around the QR code.

Digital Out Of Home

Spec Information

• Static: JPG

• Video: MOV or MP4

• Max File Size (Static): 10MB

• Max File Size (Video): 50MB

• Static Color Space: RGB and CMYK

Creative Sizes (common sizes)

• 384x128

• 560x160

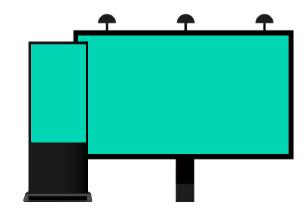
• 720x208

• 840x400

• 1400x400

• 1920x1080

• 1080x1920



Video Length: 15 or :30 seconds

Video w/Audio: Varies by venues (please reach out to your Account Manager

for exact specs)

Social

Platform and Creative Specs

	Facebook (Mobile/Desktop)	Instagram (Mobile)
Creative Units:	ImageVideoCarousel	ImageVideoCarousel
Link to Ad Specs:	Facebook Ad Spec	Instagram Ad Spec

Universal Ad Spec:

Image	
File Size	30mb max
File Type	.jpg or .png
Image Ratio	16:9,1:1, 4:5, 9:16
Resolution	1080x1080px

Video	
File Size	4gb max
Video Length	5-60 sec
File Type	.mp4 or .mov
Video Ratio	16:9,1:1, 4:5, 9:16

^{*}Retina display banners are not recommended for display campaigns to ensure proper ad serving.
** IAB standard file sizes

Audience-Based Direct Mail

Click here to download a pre-set template for our universal specs.

Document Size (Includes Bleed): 8.75" x 6.5"

This is the excess image area that must surpass the trim dimensions to ensure that your image will flow over on all sides.

Live Area: 8.25" x 5.7"

Any elements of your ad that should not be cut off in the trimming process must be within the live area.

Set aside and outside margins to .25" and top and bottom margins to .4" (and remember to keep ALL live matter within the margins).

Trim 8.5" x 6.0"

Your ad will trim to these dimensions.

Export Settings

- •Ensure all images and artwork are CMYK and 300dpi in resolution.
- •Do not include placeholder boxes on your design for the stamp or mailing panel. We will automatically place those.
- •Select PDF/X-1a in the Adobe PDF pre-set dropdown.
- •Select Acrobat 4.0 in the compatibility dropdown.
- •Export both front and back into one pdf file for submission.
- •Do not include crop marks or trim lines.



